

finding Nemo activity book for schools

The activity pages in this resource are intended as starting points for a cross-curricular approach to learning, based on the film **Finding Nemo**. This study guide is divided into a series of worksheets with stimulating activities aimed at students between the ages of 5 and 11 (Key Stages 1 and 2). The activities seek to complement and enhance the enjoyment students will experience from seeing the film, at the same time meeting some of the requirements of curriculum achievements.

The table below can be used as an aid in planning and record keeping. It provides a broad overview of the coverage of the activity sheets, showing how each activity sheet is linked to curriculum subject areas. Learning outcomes are also given for each activity.

Teachers may reproduce these activity sheets for teaching purposes.

learning objectives for each activity sheet

Activity Sheet	Key Learning Area (KLA)	Outcomes
1	Literacy Text Level characterisation	Students communicate ideas and explore what they know about characters featured in the film.
2	Literacy Text Level reading comprehension	Students communicate personal responses to familiar media texts.
3	Literacy Text Level story structure	Students construct and reconstruct meaning from a media text.
4	Literacy Text Level non-fiction reading comprehension	Students select newspapers for specific reading purposes, identify main ideas and make connections with the film.
5	Literacy Text Level reading comprehension	Students select relevant subject matter, elaborating some aspects, and consider audience interests when writing.
6	Literacy Text Level characterisation	Students identify aspects of subject matter and attributes used to construct representations of characters.
7	Literacy Text Level characterisation	Students identify aspects of subject matter, processes and attributes used to construct representations of characters.
8	Literacy Text Level time and chronology	Students describe different periods of time in the film.
9	Science, Art, Design amd Technology, Geography, Literacy Text Level non-fiction reading, comprehension and writing	Students investigate a natural environment through media and visual art.
10	Geography knowledge and understanding of places	Students describe places according to their location and natural or built features.
11	Science life and living processes	Students group living things based on observable features.

Activity Sheet	Key Learning Area (KLA)	Outcomes
12	Personal, Social and Health Education Literacy Text Level characterisation	Students describe values underlying personal and other people's actions regarding familiar places.
13	Science life and living processes	Students draw conclusions about the features of living and non-living things.
14	Literacy Text Level non-fiction reading comprehension Science life and living processes	Students identify ways in which representations are created in media forms. Students draw conclusions about the features of living things and their abilities.
15	Science life and living processes	Students group things in different ways based on observable features.
16	Literacy Text Level writing composition	Students select relevant subject matter, elaborating some aspects, and consider audience interests when writing.
17	Science life and living processes	Students look for patterns and relationships between the features of different living things, and how those living things meet their needs.
18	Literacy Text Level characterisation	Students observe and describe components of familiar characters.
19	General evaluation	Students reflect on their learning, include supporting details and write a personal recount.

film synopsis

In the film **Finding Nemo** a clownfish named Marlin lives safe and secluded in a quiet cul-de-sac in the warm waters of the Great Barrier Reef with his only son Nemo. Fearful of the ocean and its unpredictable risks, he struggles to protect his son, Nemo, who, like all other fish, is eager to explore the mysterious reef. When Nemo is unexpectedly taken far from home and thrust into the fish tank of a dentist's surgery, Marlin finds himself an unlikely hero on an epic journey to rescue his son. Joining Marlin's quest is a Good Samaritan named Dory, a blue tang fish with the worst short-term memory and the biggest heart in the entire ocean. As the two fish continue on their journey, encountering numerous dangers, Dory's optimism continually forces Marlin to find the courage to take risks and to overcome fears. In doing so, Marlin gains the ability to trust and believe, like Dory that all things will work out in the end. Confronting seabirds, water treatment systems and even man himself, a father and son's fateful separation ends in triumph.

activity sheet 1

You will:

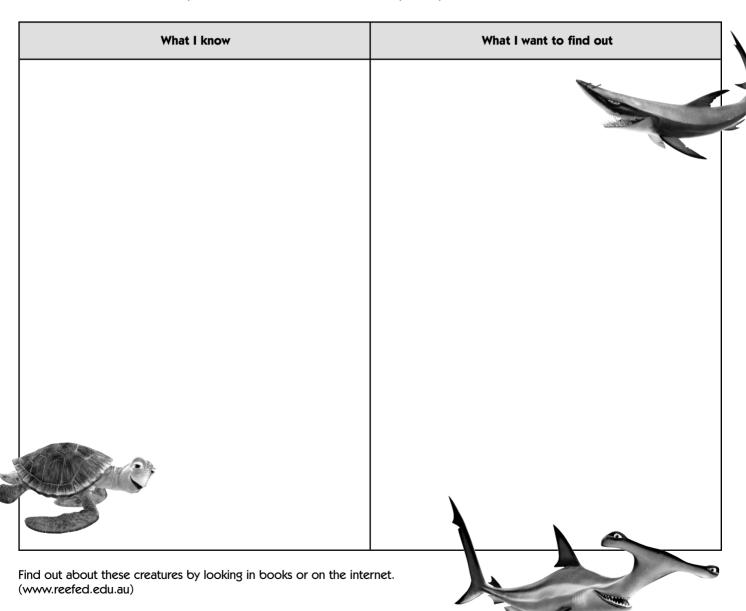
* explore images of reef creatures

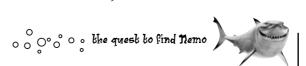
look around

First, have a good look around this page.

Can you find some of the interesting characters featured in the film Finding Nemo?

In the boxes below write what you know about these creatures and say what you would like to find out about them.





story frame: finding Nemo

Complete the boxes below to develop a story frame about the film.

You will:

* identify the setting, characters and resolutions in the film

Setting	Characters
Bucklein	Barrel (Carr
Problems	Resolution

You will:

write about the characters from the film and talk about where it was set

finding nemo film recipe

Stories are a recipe of characters, settings and events.

Describe the characters, setting and plot of Finding Nemo in this story outline grid.

CHARACTERS		
Name of Character	What was this character like?	
SET"	I IING	
Where?	When?	

PLOT		
What happens at the start?	How did the characters feel?	
What did the shows town do?	Physical Street Control of the contr	
What did the characters do?	How did it work out?	
Consequence: How were things at the end of the story?	What is the moral of the story?	

activity sheet 4	You will: → read newspapers and extract information about
media watch	the film
Look through local and national newspapers a articles and advertisements about the film Fin	and magazines for ding Nemo.
Describe the articles and advertisements in the	e boxes below.
Title of Newspaper/Magazine Date and page number	1. Description of the article or advertisement – size, colour and location 2. How does it describe the film?

71 17 1 7 2 2	,,
activity sheet 5	You will:
	* write a postcard explaining how fish tanks are
postcards from the fish tank	kept clean
Read the following letter from a curious member of the Tank Gang.	·
Dear Friends,	
We have lived in this aquarium for quite some time now. Our tank has seem to keep our water clean and give us air to breathe. Could you pimportant? We are very eager to know more about them. If we get owill keep our water clean then?	olease tell us what these things are and why they are
Yours sincerely,	
Gill Leader of the Tank Gang	
•••••	•••••
Answer Gill's letter on the postcard below.	
	AFFIX
	STAMP
	HERE
	TO:
	Gill
	Leader of the Tank Gang

The Dentist's Office

Sydney Harbour

Australia

You will:

characters galore

* explore the characters and personalities in the film

Finding Nemo to identify what makes each one unique

The lives of the key characters in Finding Nemo are very different.

In the table below, use words to describe each character's personality. A few words have been added as examples.

Character	Personality/Attributes
Nemo	Spirited
Marlin	
Dory	
Bruce	Genuine
Gurgle	
Peach	
Bloat	
Deb	
Bubbles	
Nigel	Daring
Gill	
Crush	A cool dude

In the table below, describe the relationships that the characters have with each other.

Characters	Relationship
Flo & Deb	
Tank Gang	
Gill & Tank Gang	
Gill & Nemo	
Marlin & Dory	
Marlin & Turtles	

activity she	eet 7	<i>l</i>	You will:
T 7 T	,	! !	* examine aspects of a character's identity
character analysis		<u> </u>	and write about its role in the film
When you analyse som that you can describe	nething, you find information about it so it in more detail.		
A character analysis pa and achievements.	rovides information about a character's role in	the	e film by describing its appearance, adventures, challenges
Use the table below to	o analyse your favourite Finding Nemo characte	er.	
Name			
Appearance			
Adventures			
Challenges			
Achievements			

activity sheet 8	You will:
identity timeline	* explore how one film character develops through different stages of the film
An identity timeline is a list of things that happened during the film that affect the decisions that a character makes and changes them in	some way.
Draw an identity timeline for three characters from the film along the	lines below.
Character:	
1	1
Character:	
Character:	

activity sheet 9	
the great barrier reef	You will:★ obtain information from the film
The film Finding Nemo captures the beauty and colour of the Great Barrier Reef. Before the film was made, the filmmakers visited the Great Barrier Reef to photograph and sketch the reefscapes, re	
Think about the huge variety of colours that are used in the film to	
In the space below, make a list of particular scenes in the film whe particularly striking and memorable.	
Draw a picture of your favourite scene of the Great Barrier Reef.	

You will:

* describe places by their natural or built settings

different environments

Natural environments are places in nature such as forests, reefs, oceans, rivers and deserts.

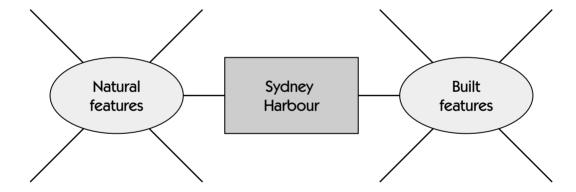
Built or human environments have been made or changed by people and include cities, towns and farms.

Do you remember the three contrasting worlds depicted in Finding Nemo? Think about the different environments of the tropical reef, Sydney Harbour and the aquarium.

What types of environment are they? Describe each one below, explaining whether it is a natural or built environment.

Location	Natural or built environment?
Great Barrier Reef	
Sydney Harbour	
Aquarium	

Sydney Harbour is a beautiful natural environment, however parts of the Harbour have been built. The area attracts many people to it everyday. Complete the mind map below to show as many of the natural and built features of Sydney Harbour that you can identify and remember from the film.



You will:

* discover some of the fish species in the film

animals on the great barrier reef - can you identify what you saw?

There are many types of fish in the film **Finding Nemo**. The Great Barrier Reef has one of the largest numbers of different species of reef fish in the world.

Can you identify these fish from the cast of Finding Nemo?

Reef Fish	Was it featured in the film? Name the character/s.
Anemone Fish/Clownfish These bright orange fish live among the tentacles of sea anemones. They can live in one anemone for many years. While the anemone stings other fish, anemone fish protect themselves by staying coated with the anemone's mucus. This is why they are always rubbing against the tentacles.	
Cleaner Shrimp In the coral reefs of the tropical oceans, tiny, vividly coloured cleaner shrimps perform a cleaning service for many kinds of reef fish. Several species of shrimps are known to act this way, sitting at their cleaning-stations waving their antennae about as an invitation to cruising fish. A fish troubled with skin damage or parasites arrives at a cleaning station and hovers there patiently while the shrimps work their way over the customer's body, sometimes pushing into the gill cavities and even the gaping mouth of reef fish. Nipping and snipping, these crustaceans clean the fish, enjoying a meal of skin debris and parasites as their rewards.	
Blue Tang (Surgeonfish) The brilliantly coloured blue tang is one of 75 or so species of surgeonfish. They are usually disk-shaped with small downturned mouths. They have specially designed comb-like teeth for scraping algae off the Reef. Another common feature is a set of spines located at the base of the tail. These spines are very sharp, and can extend from the body to lash out in defence.	
Humbug (Damselfish) Damselfish are very common Reef fish. They are small, deep-bodied fish that remain close to the substrate. At any hint of danger, they dart back into the protection of the coral.	
Moorish Idol The moorish idol is an unmistakable fish, with its extremely bold colouration and projecting snout. Its body is deep and compressed, and its dorsal fins are pointed and swept back.	
Royal Gramma Royal grammas are a very colourful and distinctive fish in which half of the body is a deep purple and the back half is a bright yellow. A black line streaks through the eye.	

Visit www.reefed.edu.au/explorer to discover more about Reef fish.

Select two other Reef fish and complete the table below to describe their characteristics.

Name	
Appearance	
Characteristic	
Habitat	
Food	
Threats	
Protection	

keeping the great barrier reef great

The Great Barrier Reef is under pressure and what we do on

create and design a poster that tells people why the Great Barrier Reef needs protecting

the Reef, along the shore and even on land affects the health of the Reef. The plants and animals that make up the Great Barrier Reef need to be protected to maintain this diverse and fragile ecosystem for future generations.

You will:

the great barrier reef

Imagine a place so large, it can be seen from a spacecraft orbiting the earth!

The Great Barrier Reef stretches for more than 2300km along the northeast coast of Australia. Comprising more than 2900 reefs, 600 continental islands and 300 coral cays, the Great Barrier Reef is the largest natural feature on earth.

pressure on the great barrier reef

The Great Barrier Reef we see today is about 12,000 years old, and for most of that time, there has been minimal human presence. Around 1850, European settlers began populating and developing the Queensland coast, next to the inner boundary of the Great Barrier Reef. Since then, human settlement has had a great impact on the Great Barrier Reef. Nowadays, the water is not as clean, the coral is not as healthy, there are fewer fish and some animals and birds are not as common as they once were.

Design a poster to alert people about the need to look after the Great Barrier Reef.

activity sheet 13 You will: # discover some of the Reef's animals counterparts # interpret pictures and information

In **Finding Nemo**, the tank in the dentist's surgery is home to an amazing variety of animals, some of which come from the Great Barrier Reef. Research what real-life marine creatures look like using the 'GBR Explorer' at www.reefed.edu.au/explorer

Study the similarities between the real-life images of these animals and the characters in the film. Write down all the common features you can think of in the table below. Next, write down on a separate sheet what you think the differences are between the characters in the film and their real-life counterparts?

Real-Life Reef Animals	Movie Characters
Clownfish	Nemo
Moorish Idol	Gill
Yellow Tang	Bubbles
Blowfish	Bloat

Real-Life Reef Animals	Movie Characters
Black & White Humbug	Deb
Sea Star	Peach
Cleaner Shrimp	Jacques
Blue Tang	Dory
Shark	Bruce

activity sheet 14	You will:
	* research information about reef fish
science fact or science fiction?	* draw and interpret images
•	

When animals are animated in movies, their appearance often changes. In **Finding Nemo**, the film's artists made the marine animals look more human by changing the shapes of their faces and bodies.

Try drawing detailed pictures of the following film creatures showing what they look like in real life.

Nemo (Clownfish)	Dory (Blue Tang)
Gill (Moorish Idol)	Bubbles (Yellow Tang)
Bloat (Blowfish)	Deb & Flo (Black & White Humbug)
Peach (Sea Star)	Jacques (Cleaner Shrimp)
Gurgle (Royal Gramma)	Bruce (Shark)

classification quiz

The animals in this list are all in the film **Finding Nemo** and they all turn out to be Nemo's friends in one way or another.

You will:

***** sort and classify animals

★ learn about some of the animals on the Great Barrier Reef

Sort them into the categories in the table below. If you're stuck, use www.reefed.edu.au to help you.

* Clownfish * Blue Tang * Moorish Idol * Yellow Tang * Blowfish * Royal Gramma

¥ Black & White Humbug ¥ Sea Star ¥ Cleaner Shrimp ¥ Shark ¥ Pelican

(The animals fit into more than one of the categories – try to use each animal as many times as you can.)

Animals with fins and gills	
Animals with two legs	
Animals that are fast swimming fish with 'forked-tails'	
Animals that are slow swimming fish with C-shaped 'paddle tails'	
Animals that are medium swimming fish with T-shaped tails	
Animals that have spines located at the base of their tails	
Animals with vertical stripes	
Animals with a star-shaped body	
Animals that only eat plants	
Animals that have feathers	
Animals that can 'puff-up' when alarmed	
Animals that are predators	
Animals with a projecting snout	

Which has the least?

Now make up your own classification quiz by putting headings of animal habitats (where they live) in the left column and matching them with your own selection of animals.

Habitat	Animals

activity sheet 16		You will:		
read all about it!		₩ write and illustrate a newspaper article on Nemo		
Imagine that Nemo has made headline news by doing something wonderful, courageous and wise. It can be anything you like, as long as it shows how spirited, adventurous and sensitive Nemo The adventure can take place anywhere in the world, in a made-up place or your hometown, as long as it is in a watery environment.				
Write his story on the front page of the new provided.	spaper below and make si	ure you draw a picture	of Nemo's adventure in the box	
CITY THE WORLD NEW			TTE ALL ABOUT IT!	

.....

speak easy

If you think about it carefully, the way the humans and animals speak in the film **Finding Nemo** tells us what their characters and personalities are like. Nemo's voice is determined and curious, just like his personality. Peach's voice is relaxed and direct and so is she! Dory's voice is thoughtful, genuine and fun - and she enjoys having lots of fun.

Think back to the voices in the film and describe the similarities in the personalities and voices of these characters.

Characters	Description
Marlin	
Bruce	
Gurgle	
Jacques	
Bloat	
Deb	
Bubbles	
Nigel	
Gill	

activity sheet 18	You will:
dinner bime	* construct a food web
All animals have to eat in order to survive. Some eat only one type of food, whereas other animals eat a variety of different foo plants and animals.	
Construct a food web using these sea life names. Write the names between them to show who eats who! Use the information on w	s down on a page, spacing them out so that you can draw arrows ww.reefed.edu.au to help you.
St.	лn
	plankton
5eagrass	•
	ora[
	ea star anemone
snai[anemone
carnivorous fish	herbivorous fish

the tank gang's diversity

We all see the world differently, just like many of the Tank Gang characters. Usually, we only take notice of what is important to us, or what affects the way we live.

You will:

* explore and question your own attitudes and ideas

* describe the characters

Give each Tank Gang member a 'label' from the list below:

loving	caring	angry	disadvantaged	strong
bitter	knowledgeable	nervous	forgetful	reliable
highly-strung	supportive	daring	gossiper	determined
planner	worker	involved	loathing	

Note: You do not have to use all of the labels if you think that some do not match the characters. You can use a label more than once.

Characters	Label
Nemo	
Gurgle	
Peach	
Jacques	
Bloat	
Deb	
Bubbles	
Gill	
Crush	

activity sheet 20	You will:		
thinking about learning	think about what you have learnt and present your ideas in writing		
One important thing I have learned from viewing Finding Nemo is	`		
one important dirig thate learned from viewing timeing theme is			
because			
The thing I enjoyed most about the film was			
bacquea			
because			
I think I am the sort of friend who			
because			
One thing I need to work on as a friend is			
because			
Rate yourself on the following, using a scale from 1 to 10.			
¥ I work cooperatively with others			
¥ I work independently			
¥ I am a good friend			